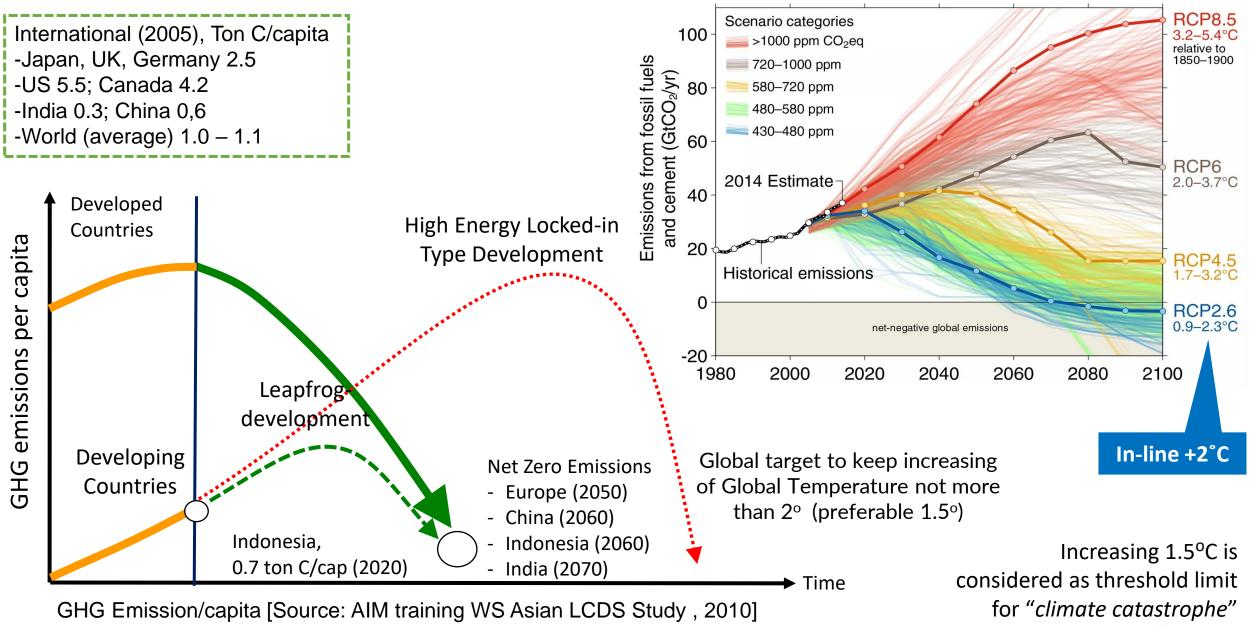
#### NIES International Forum 16 February 2023

An Analysis of Indonesia Energy Sector Development Pathway to Achieve Net Zero Emission 2060



Retno Gumilang DEWI and Ucok WR SIAGIAN Center for Research on Energy Policy - ITB

#### Low Carbon Development Strategies and CO<sub>2</sub> Emissions Reduction Challenges



2

# PARIS AGREEMENT AND INDONESIA COMMITMENT

Paris Agreement (PA) 2015

- Commitment to contribute in reducing GHG (NDC)
- Transparency Framework
- Means of Implementation (MoI)



Presented by **PRESIDENT RI** COP21/CMP11 in Paris - (Dec 2015).

COUNTRY COMMITMENT PARIS201 COP21.CMP11




Signing of

High-level Signature Ceremony

for the Paris Agreement in

United Nation, New York

(April 2016).



- Ratification UU 16/2016 : Paris Agreement To The UNFCCC (Oct **2016)** including dokuments: **First** NDC Indonesia to UNECCC
- Enhanced NDC (September 2022)
- Mainstreaming NDC and strategy to achieve NDC targets and Long Term Strategy (LTS LCCR)

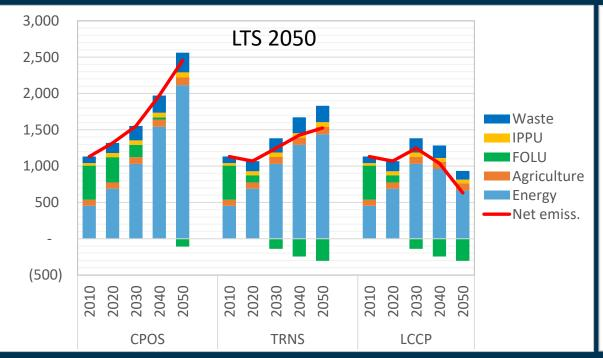
### Indonesia LTS LCCR and NZE

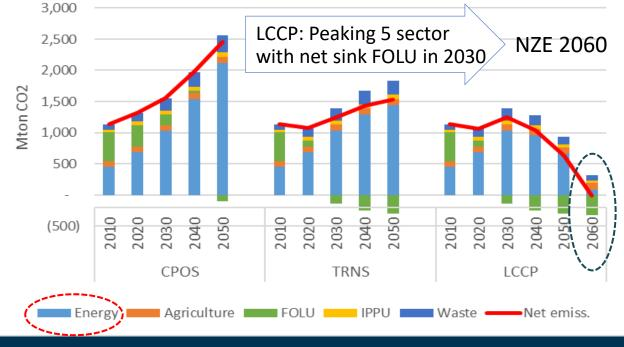
### LTS LCCR 2050

#### (Long Term Strategy for Low Carbon and Climate Resilience)

#### NZE 2060

#### (Net Zero Emissions)



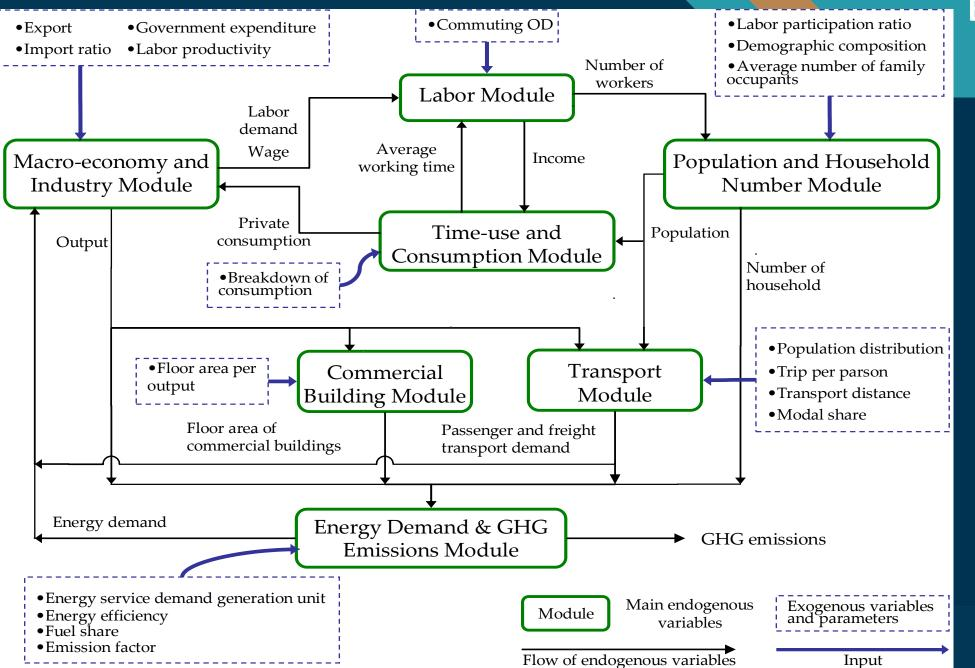


#### Sumber: LTS LCCR Indonesia, KLHK (2021)

- CPOS (Current Policy)
- **TRNS** (Transition)
- LCCP (Low Carbon Scenario Compatible with Paris Agreement Target)

Sector	2010	2020	2030	2040	2050	2060
Energy	453	638	1030	960	572 🧃	129
IPPU	35	55	62	55	50	~45-
Agriculture	84	88	94	98	102	101
FOLU	470	98	-140	-246	-304	-362
Waste	89	139	198	170	120	87
Net Emissions	1,131	1,018	1,244	1,037	540	0

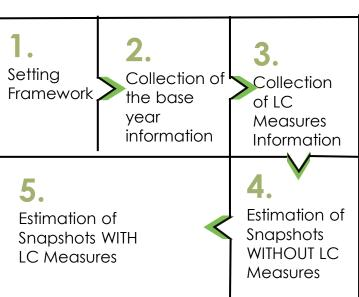
# **Development of NZE 2060 Scenario**

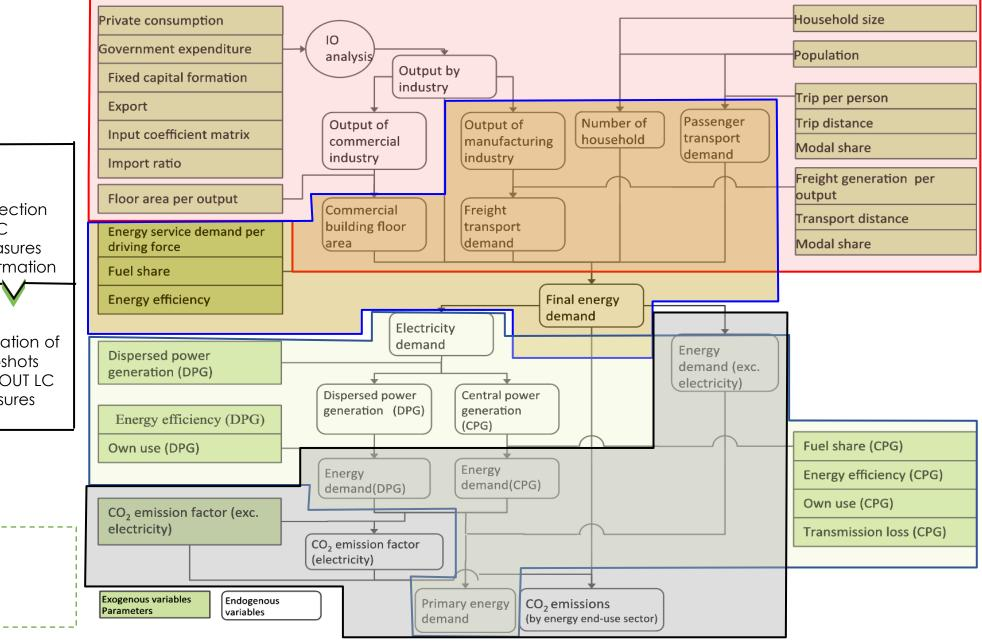


### Energy Economics Model

# Methodology

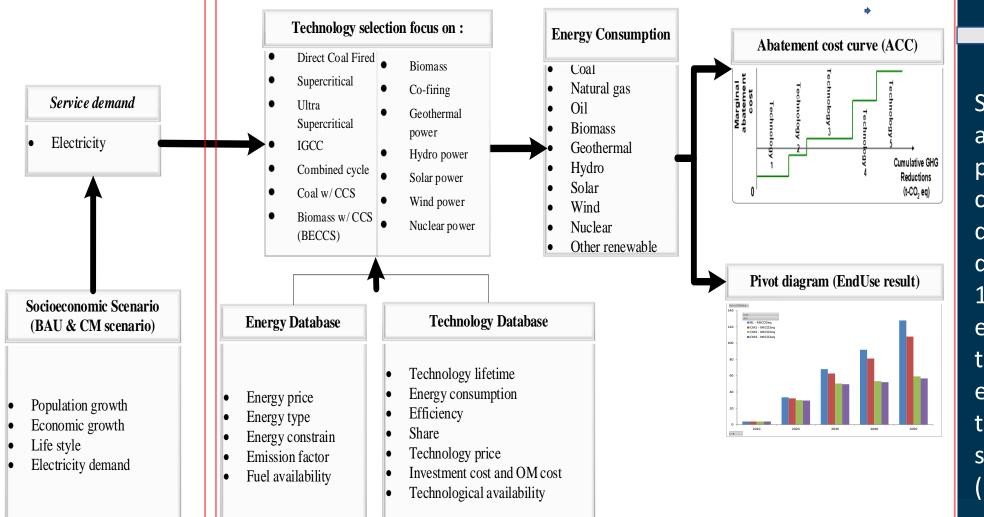
#### **Back casting Approaches**





- Driving Force Settings
  Final Energy Demand
- 3. Primary Energy Demand
- 4. GHGs emission

# METHODOLOGY EndUSe Model

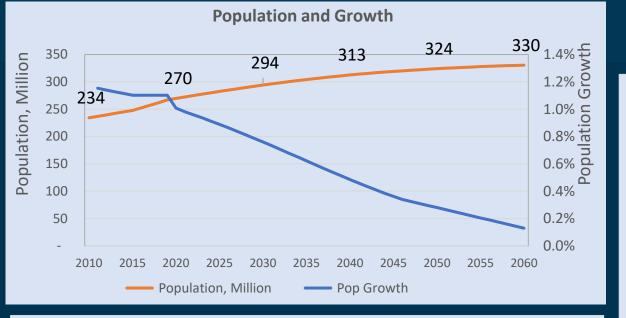


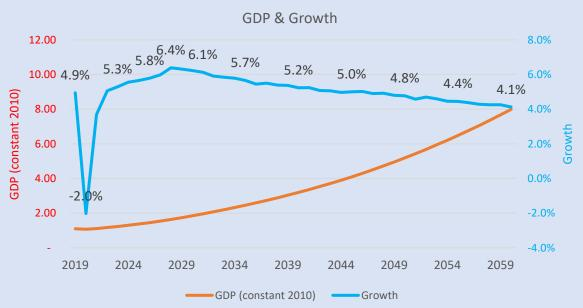
- CAPEX - OPEX

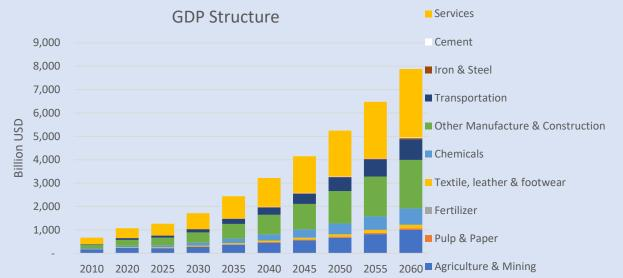
Selection of technology and estimation of power generation capacity need to be done to meet service demand (Hibino et al., 1996) and estimate the energy demands and the associated GHG emissions released from the operation of the selected technology (Mikiko et al., 2000)

### Assumptions for Socio-Economic Development & Energy Demand Target

# Future Economic and Population Developments







The major contributors of Indonesia economy are manufacturing, service sector, agriculture and transportation

### **BASIC ASSUMPTION IN MODELING**

#### **MODELING TOOLS**

#### Backcasting Approach:

- Asia Pacific Integrated Model-Extended Snapshoot (AIM-ExSS) for estimating rational energy demand projections of different consuming sectors
- End Use Model for energy technology selection through optimization based on cost of energy, cost of technology (Capex/ Opex) and GHG emission reduction

Parameter	Unit	Avg	2019	2025	2030	2040	2050	2060
Population	Million		268	282	294	314	325	330
Population growth	% p.a.	0.51%		0.89%	0.76%	0.49%	0.28%	0.13%
GDP	billion USD		1,095	1,372	1,847	3,193	5,189	7,985
GDP growth	%	5.2%		5.7%	6.2%	5.2%	4.8%	4.1%
GDP per capita	USD/cap		4,087	4,857	6,281	10,218	16,017	24,169

Source: BPS, 2021

**DEMOGRAPHY & MACRO ECONOMIC** 

Note:

Economic development is expected to continue with average an growth of 5.2%/year. Post covid pandemic, Indonesia has to have economic growth of 5%-6% (2022-2025) and 6.3%-7.1% (2026-2030) to be able to escape from 'middle income trap' to become developed country in 2045. This development will require high but rational energy growth.

### **BASIC ASSUMPTION IN MODELING (cont'd)**

ENERGY USE	RE RESOURCES					
Energy Indicator	Indonesia (2060)	Benchmark	Energi	Potential (GW)	Utilization (GW)	
Final Energy Consumption/Capita	~1.35	World (2020) : 1.32	Solar	3,295	0.217	
(TOE/capita)		OECD (2020) : 2.68	Hydro	95	6.637	
	~5,500	World (2021) : 3,513	Bioenergy	57	2.284	
Electricity consumption/capita		, ,	Wind	155	0.154	
(kWh/kapita)		OECD (2020) : 7,085	Geothermal	24	2.293	
Primary Energy Consumption/Capita	0.5	World (2020) : 1.7	Ocean	60	-	
(TOE/capita)	~2.5	Japan (2020): 3.2	Total	3,686	11.585	

Sourcer: IEA (2021), Our World in Data (2022)

Note:Energy use per capita is one of the assumption in modeling to indicate that Indonesia would have become developed country in 2060.

Sumber: Ditjen EBTKE, KESDM

### **Energy Transition in NZE**

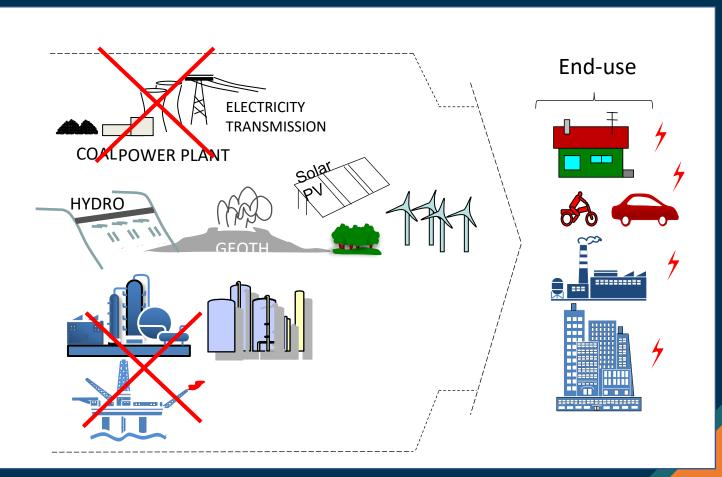
The **energy transition** is a significant structural change in energy system through deep decarbonization so that the increase in earth's temperature does not exceed 1.5°C (Paris Agreement).

The ultimate target is NZE (Net Zero Emissions)

Energy transition implementation should not hamper socio-economic development.

The main components:

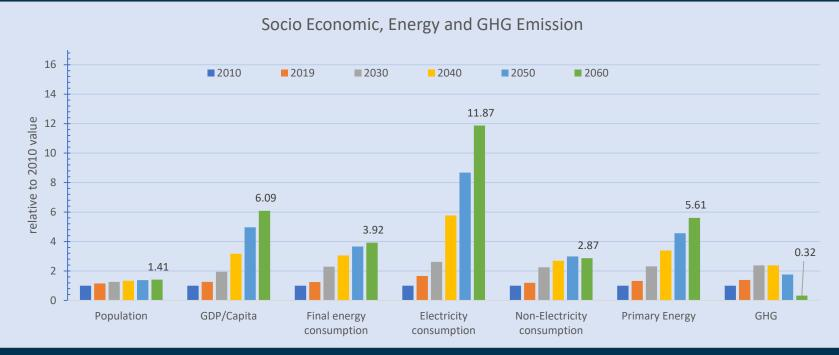
- Maximizing renewables,
- Electrification of end user (including EV),
- Deep decarbonization of power sector
- CCS/CCUS for remaining fossil energy,
- New energy (hydrogen, ammonia, nuclear)



### Projection of Energy Demand and Supply and The Associated GHG Emissions

### Modeling Results

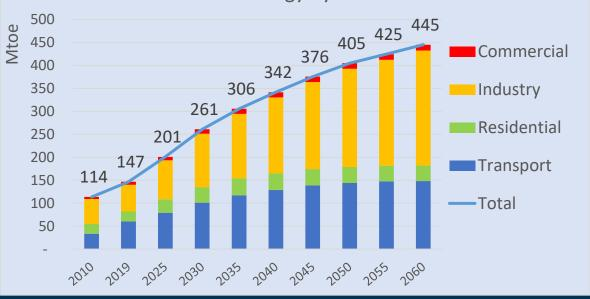
# Socio-economic Assumption, Energy Target and the Associated GHG Emissions

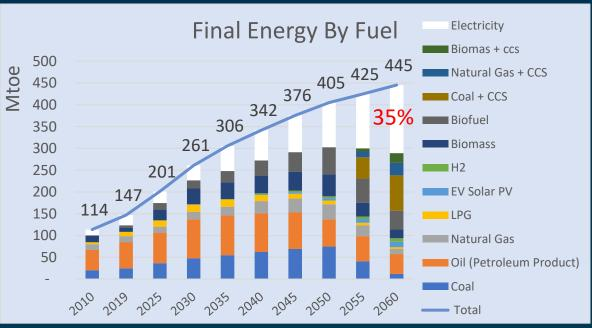


- World average of final energy demand in 2020 (IEA 2022) was 1,32 toe/capita/year, in OECD countries it was 2,68 toe/capita/year, while world average primary energy supply was 3 toe/capita/year.
- In 2060, Indonesia energy consumption is targeted to exceed world average in 2020, i.e 1.45 toe/capita/year, which has considered more efficient energy technology trajectory.
- In 2060, electricity consumption level would reach 5000 kWh/capita/year, which is about the same level with developed country consumption level (7000-8000 kWh/cap/year in 2020.

### Energy Sector Development Challenges in Indonesia

Final Energy by Sector

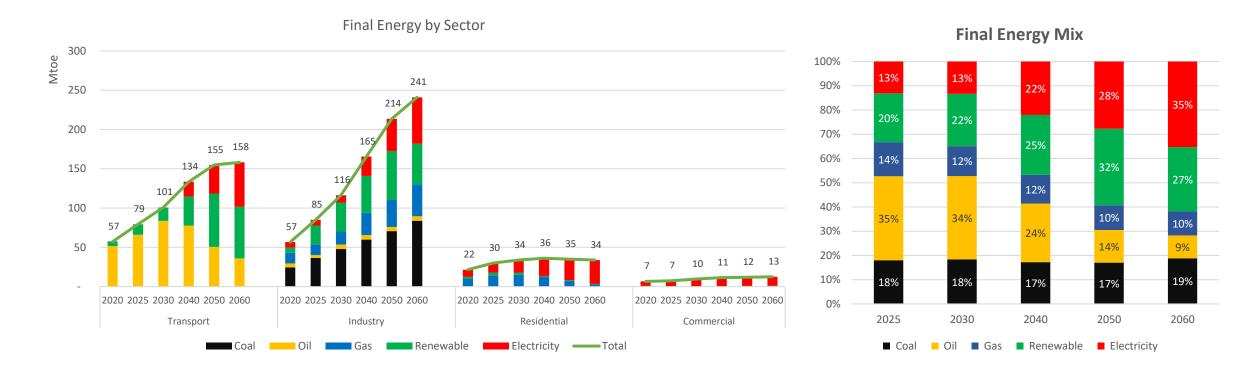




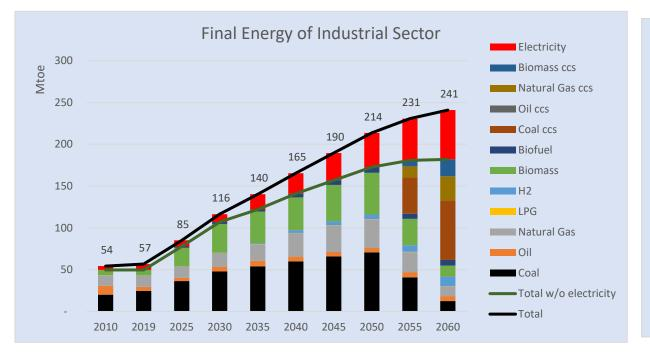
High economic growth: increasing energy demand, with current technology lead to high GHG emission

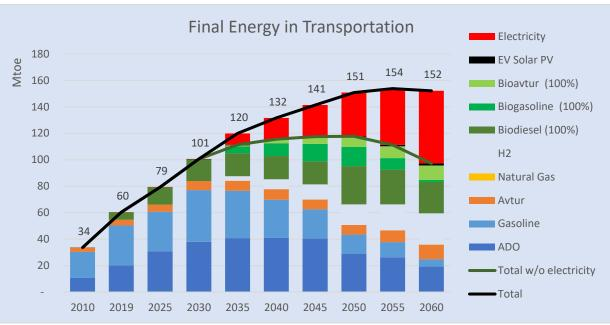
- Ensure Energy Security & Resilience
- National Energy Policy:
  - Moving away from Oil (depleted & import dependency)
  - Strategic assets (gas, coal) need to save stranded assets
  - Improved energy efficiency and conservation
  - Development of new energy (nuclear, H<sub>2</sub>, ammonia, CBM, shale gas) and renewable energy (green H<sub>2</sub>, wind, hydro, geothermal, solar PV, biomass-biofuels)
- Current development: increasing energy consumption and GHG emission while we have global commitment to achieve the targets of Paris Agreement
- Need for 'pollution-free' air quality (esp. in urban areas)
- Energy infrastructure challenges of archipelagic country

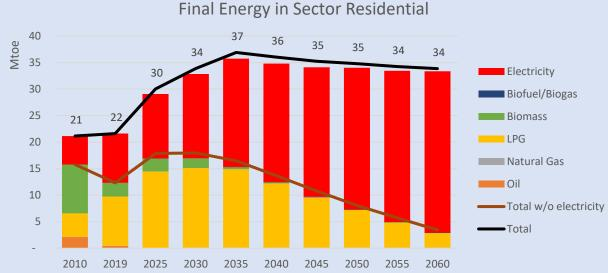
### **Final Energy Demand Projection by Sector and by Fuel**

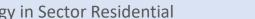


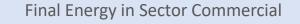
- Industry and transport demand are expected to continuously to grow on average of 3.6% and 2.6% per year, respectively.
  Energy demand of other sectors will slightly increase but tend to slow down around 2050.
- Electrification of end uses in all sectors including transport (EV) is one of main programs to support energy transition. In total, electricity demand will grow 4.9% per year, on average. In order to result in climate change mitigation, end-use electrification must be accompanied with decarbonization of electricity.
- Use of renewable in transport (biodiesel, biavtur, biogasoline) and in industry (biomass and biofuel) are expected to continue to grow.

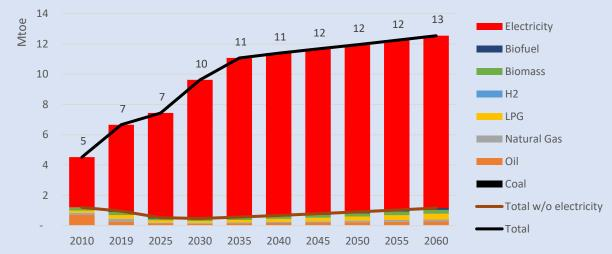




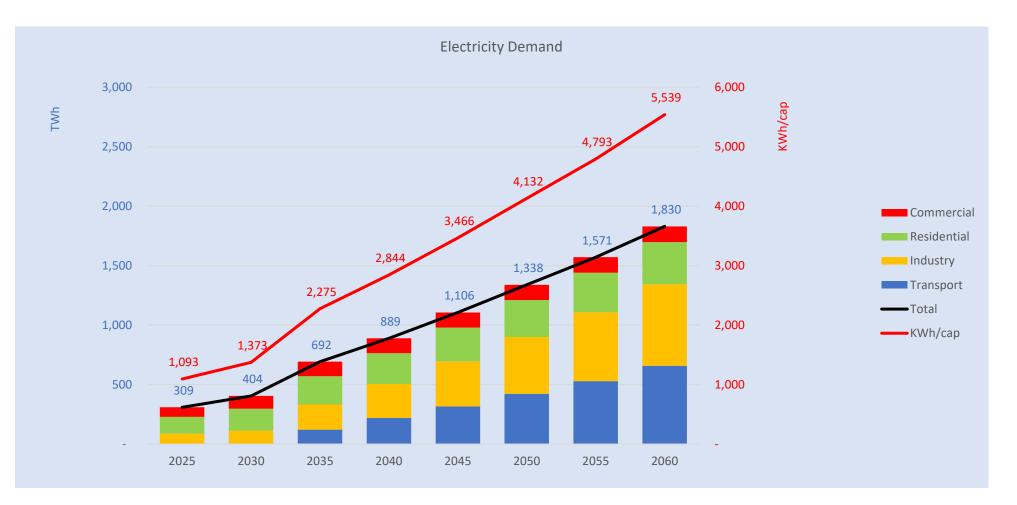






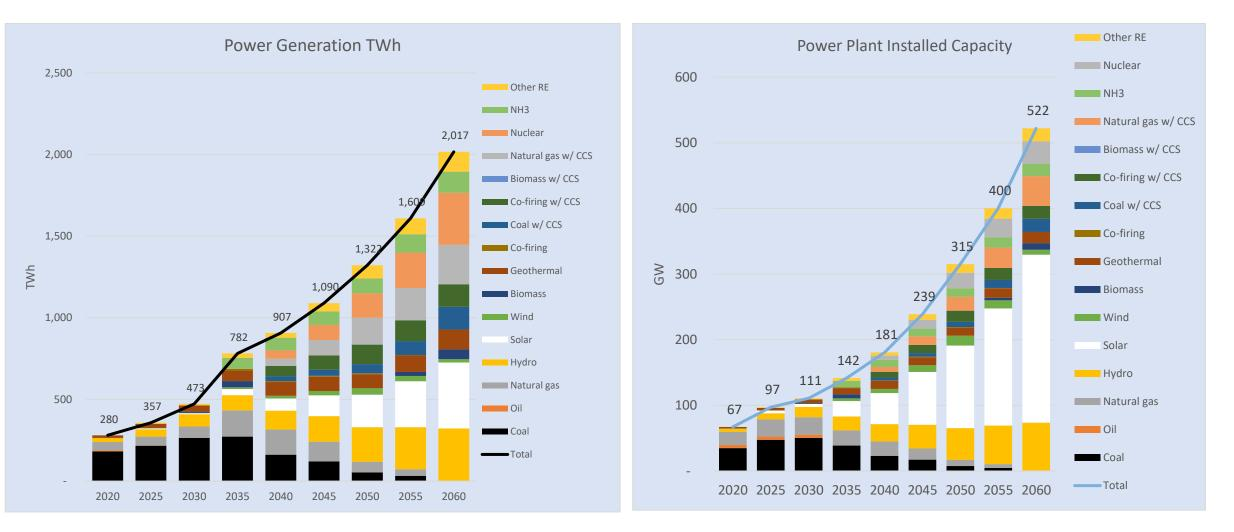


### **Electricity Demand Projection**



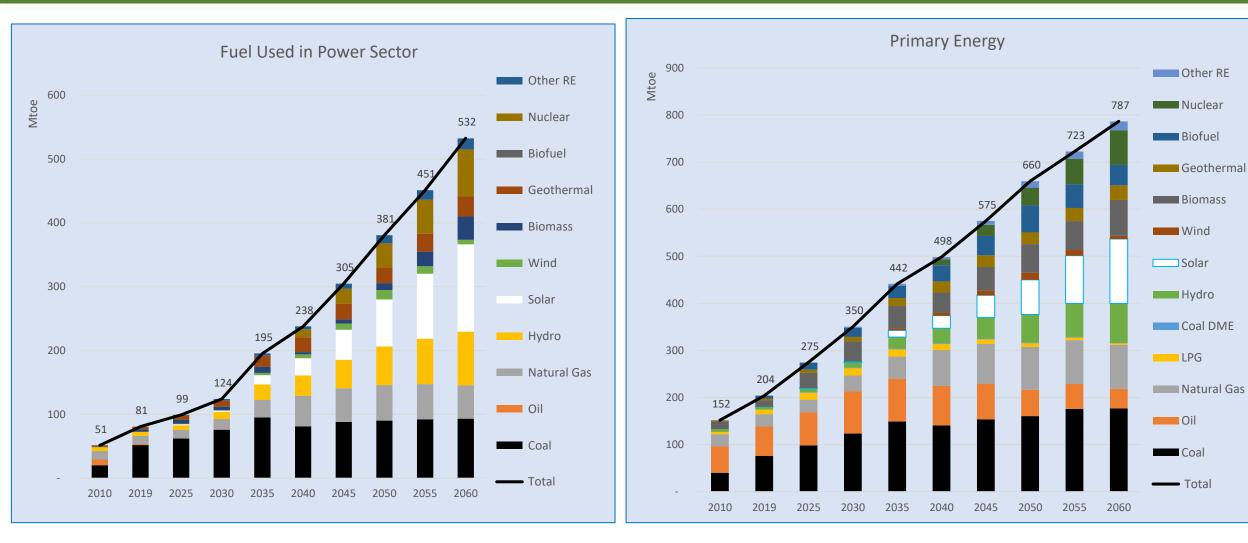
- Electricity demand will reach 1,830 TWh in 2060. High growth will occur in industry and transportation.
- The per capita consumption will reach around 5,500 kWh/year

### **Electricity Generation Projection**



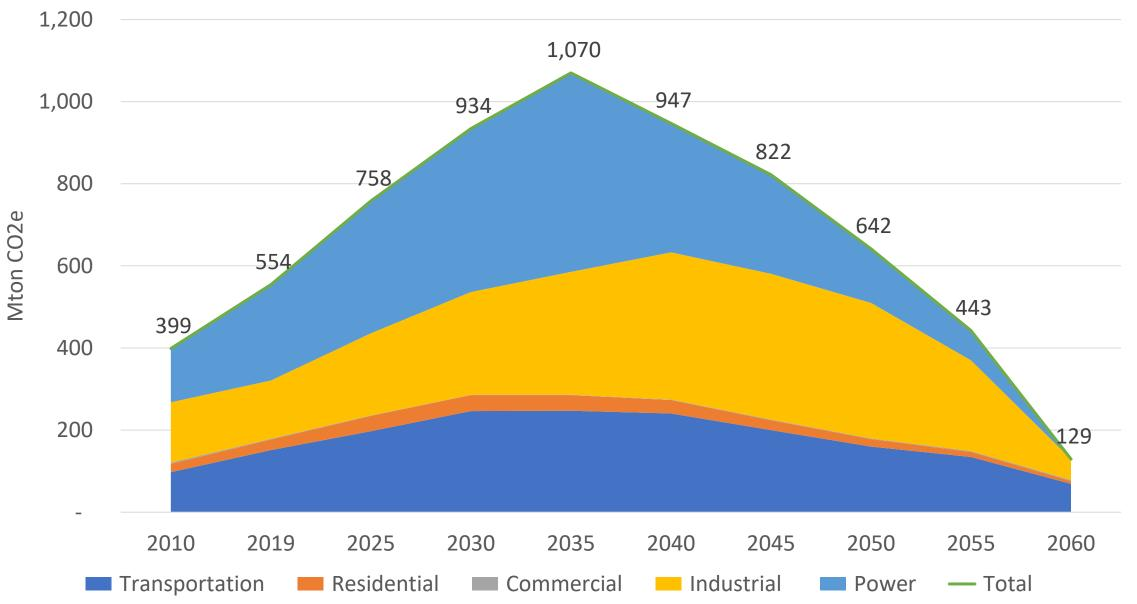
- Power supply will be dominated by renewable (60% in 2060). The major renewable will be solar power, hydro and geothermal.
- Remaining fossil energy power plants will be equipped with CCS/CCUS. Other decarbonization technologies: nuclear (begin in 2035) and NH3.

#### **Role of Renewables**



Share of RE	2019	2025	2030	2035	2040	2045	2050	2055	2060
In power	17%	24%	26%	36%	43%	46%	54%	57%	60%
Share of RE	2019	2025	2030	2035	2040	2045	2050	2055	2060
In primary	14%	23%	25%	31%	38%	44%	54%	58%	63%

#### **GHG Emission**



### NZE Endeavor Challenges

- High economic growth increasing energy demand, with current technology lead to high GHG emission, while we have commitment to achieve NZE
- National Energy Policy optimization of Energy Security, Resiliency, Independence, and NZE endeavors.
- Decisions for short term development must avoid "locked-in" phenomena of fossil energy infrastructure investment.
- Have to deal with issues of stranded assets of coal resources and early retired infrastructure
- Energy infrastructure challenges of archipelagic country (optimization of inter island grid and distributed system).
- Must find solutions for hard-to-decarbonize industry sector (high temperature and pressure systems) continue fossil but plus CCS.
- Employment need to prepare work forces to move from fossil industry to RE industry (not easy)

#### NZE Endeavor Challenges (ctd.)

- Development of bioenergy must consider the availability of land area, which is also needed by FOLU sector to achieve carbon net sink target. Need to develop 2<sup>nd</sup> gen biofuels (from agriculture wastes)
- Large share of renewable in power system must consider grid stability due to supply intermittency of RE. May need large size battery systems and other type of storage such as pump storage for hydropower.
- Since many of NZE technologies are new, to reduce dependence on import, we need to develop local capacity in the manufacturing those technologies (EV, solar PV including batteries etc.) through R&D, field trial, joint venture, etc.
- CCS is a new technology, the fate of NZE will depend on the success of CCS technology development and the matching between CO2 source and storage location.
- Last but not least, NZE endeavor will need very large investment, while in the meantime capitals are needed by various development agenda. Therefore, Indonesia have to seek for international cooperation for NZE financing. For short term (NDC), need to explore opportunity offered by JETP (Just Energy Transition Partnership)

#### **Policy Needed for NZE**

#### **Transport Sector**

Increase biofuel in transport fuel mix:

- Allocate land area for growing feedstock,
- Incentives for R&D to produce advanced (2<sup>nd</sup> gen.) biofuels

Increase Electric Vehicle in transport energy mix:

- Provide incentives for early stage promotion of EV (soft loan/subsidy for EV purchase)
- Develop EV charging stations (provide financing for state own or private companies)
- Provide incentives for developing local capacity in EV manufacturing (including through joint venture), including battery

Promote the use of public transport (develop infrastructure, ticket price subsidy for passenger)

Develop railway systems to promote passenger and freight transport

#### Policy Needed for NZE (ctd.)

#### **Building sector**

- Increase efficiency of appliance (establish minimum performance standards) and promote and facilitate energy-efficient culture/habit (education, campaign etc.)
- Promote the use of electric stoves (subsidy for stove purchase)

#### **Industry sector**

- Develop natural gas infrastructure (government investment)
- Facilitate the development of biomass energy resource base (energy plantations ang agriculture wastes)
- Incentives for investment needed for efficiency improvement (soft loan)

#### **Power sector**

Incentives to promote the development of solar PV (utility scale, residential scale).
 Investment and incentives to develop local capacity in solar PV system manufacturing.

#### Policy Needed for NZE (ctd.)

#### Power sector (ctd.)

- Financing for hydropower development including micro hydro. Increase investment for exploration and exploitation of geothermal and wind
- Investment for the development of local capacity in new energy (hydrogen, ammonia, nuclear) and CCS/CCUS systems (R&D, field trial etc).

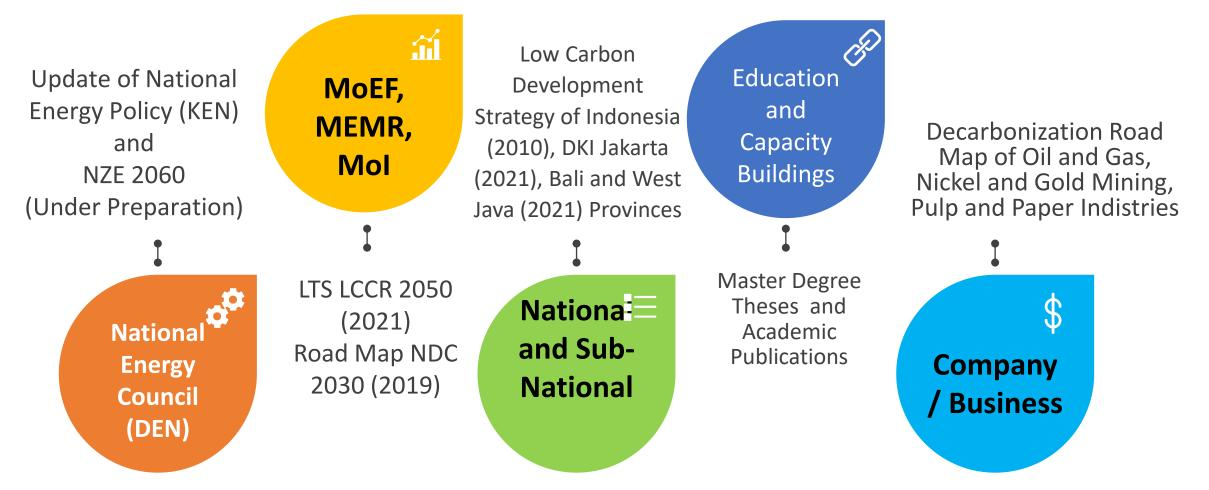
General policies for promoting mitigation action.

Establish carbon pricing mechanism (cap and trade, cap and tax, result based payment)

### **STAKEHOLDER ENGAGEMENT ACTIVITIES**

Contribution to the development of mid-/long-term GHG emissions reduction scenario analyses in Indonesia Energy Sector

AIM ExSS, AIM End Use, AIM CGE (in progress)





- Fin

#### - 2021 -

Climate change is recognised as one of the most complex, multi-facted, and severe threats to humanity. Guided by the common but differentiated responsibilities and respective capability principle of the UNFCC Convention, the actual response to the climate challenge is determined by the ability of individual countries to adapt or build resilience to a changing climate, while contributing to the global greenhouse gas mitigation effort as indicated through Patries PICS. As mondated by the Pairs Agreement, Patries are invited to envisage a long-term dimate vision under a half century of strategy on low GHG emission.

Responding to this mandate, Indonesis submits Long-Term Strategy for Low Carbon and Climate Resilience 2050, which aims to contribute to global goal and to achieve national development objectives, taking into consideration the balance between ensiston reduction, economic growth, justice and climate resilience development. The ID-LCCR 2050 Bio reflects the mandate indonesian Constitution (UUD 45) Article 28 H on the state obligation to guarantee decent

Under the LTS-LCCR 2050, Indonesis areasis opportunities for international partnerships to support sustainable transition towards low carbon economy and green recovery post COVID-19 panderine as well as global justice. We believe this would be an opportunity to start a transition phase which will lead to transformation of our whole economy, social and environmental development.


The implementation of a low carbon and climate resilience strategy requires a balanced focus on the process of government coordination and stakeholders engagement as well as considering the issues on just transition, gerder, intergeneration, the needs of vulnerable groups, adat communities (Masyankat Hukum Adat) and local community.



FOREWORD

#### PETA JALAN IMPLEMENTASI NATIONALLY DETERMINED CONTRIBUTION MITIGASI

#### 🌸 🕲 🏶 🛞 🎲 <mark>人</mark>







Low Carbon Society Scenario Toward 2050

**INDONESIA** Energy Sector





February, 2010

Institut Teknologi Bandung (ITB) - Indonesia Institute for Global Environmental Strategies (IGES) - Japan Kyoto University - Japan National Institute for Environmental Studies (NIES) - Japan Mizuho Information & Research Institute - Japan

Enhanced NDC RI 2030 (September 2022)

31

**ENHANCED** 

NATIONALLY DETERMINED CONTRIBUTION

REPUBLIC OF

2022

Long-Term Strategy for and climate Res

2021-

### INDONESIA NDC 2030 & LTS LCCR 2050

INDONESIA NZE (NET ZERO EMISSION) 2060

Sedang dalam proses penyusunan



**Challenges and Opportunities in Enhancing Power Sector Contribution to Achieve NDC** Target and Paris Agreement (Long-Term Strategy)

LONG-TERM STRATEGY TO **ACHIEVE** 

**Preliminary Study** 

This Study is Supported by :

DKI JAKARTA'S LOW CARBON SOCIETY 2050



Retno Gumilang Dewi, Gissa, Sarah, Iwan, and Bintang Center for Research on Energy Policy INSTITUT TEKNOLOGI BANDUNG CREP-ITB

This Study is Supported by : I GES Attornal Institute for AIM





#### The Potential of Renewable Based Power Plant Development **Towards Bali Green and Independent Electricity Supply**

RG Dewi<sup>1,2</sup>, UWR Siagian<sup>1,3</sup>, GN Sevie<sup>1</sup>, I Hendrawan<sup>1</sup>, R Parinderati<sup>1</sup> and R Rakhmana<sup>1</sup>

<sup>1</sup>Center for Research on Energy Policy, Institut Teknnologi Bandung, Indonesia <sup>2</sup> Chemical Engineering Department, Institut Teknologi Bandung, Indonesia <sup>3</sup> Petroleum Engineering Department, Institut Teknnologi Bandung, Indonesia

27-28<sup>th</sup> October 2020

Medan International Conference on Energy and Sustainability - MICES 2020 "Energy, Covid-19, and The Changing World"























#### LONG-TERM STRATEGY:

West Java's Low Carbon Society 2050

By Retno Gumilang Dewi & Ucok Siagian Gissa N Sevie, Iwan Hendrawan, Rias Parinderati, Rien Rakhmana, Sarah

### Messages to Youth Generation to Support NZE Endeavors

- Climate change is real and has begun to show its effect, everywhere. Youth generation of today who will face climate change and its impacts.
- We (seniors) are the last generation that can change the course of climate change. We can and we will. For this, we need more involvement of youth generation. We are committed to helping youth generation take action to protect the future of our planet. We encourage youth generation to raise youth voices on the climate crisis, increase youth activism and to increase youth participation to address climate change.
- We believe that youth generation have the potential and energy to be involved in INZE endeavors. All they need is the opportunity to be included and have their voices and perspectives heard.
- We understand that youth generation need support from us, the government and society in general, in the forms of various resources and enabling environment.
- We understand that the government need to promote meaningful engagements and programes to train young people on NZE endeavors.
- Youth participation and activism could be done through education, advocacy, campaign and also through research activities.



# Thank you

gelangdewi@gmail.com and ucokwrs@gmail.com