The 17th Workshop for Greenhouse Gases Inventories in Asia Singapore, July 2019

BRIEF SUMMARY OF VIET NAM'S BUR2

Tran Thi Bich Ngoc

Division of GHG Emission Reduction and Ozone layer Protection Department of Climate Change Ministry of Natural Resources and Environment of Viet Nam

Background

Socialist Republic of Viet Nam Ministry of Natural Resources and Environment


Viet Nam Initial National Communication



Under the United Nations Framework Convention on Climate Change

Viet Nam's NCs/BURs

NC1 (Dec 2003)




BUR1 (Dec 2014)


ИЕТ ИАИЧЪ БЕСОНО МАТЮМАЛ. СОМИЛИЛІСАТИЛ ТО ТИЕ ЦИЛТЕВ ИАТЮЛЬ FRAREWORK СОЛУЖИТОВ ОК ЦИЛАТЕ СИАНБЕ СПОРТИ ПО С

SOCIALIST REPUBLIC OF VIET NAM INISTRY OF NATURAL RESOURCES AND ENVIRONMENT

NC2 (Dec 2010)



NC3 (Feb 2019)



BUR2 (Nov 2017)

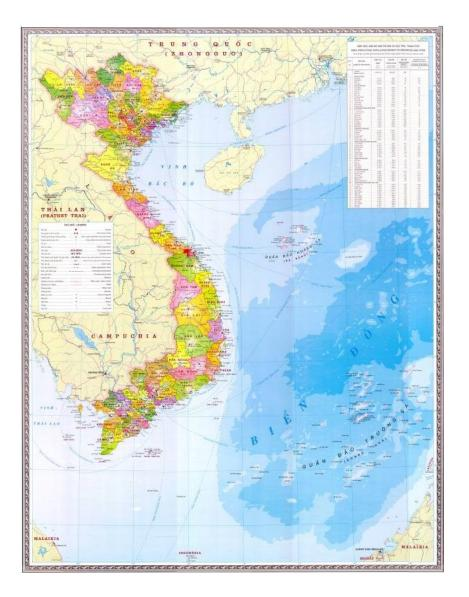


BUR3 (in preparation and completed in 2020)

Main contents of Viet Nam 's BUR2

- Chapter 1: National Circumstances
- Chapter 2: The 2013 National Greenhouse Gas Inventory
- Chapter 3: Mitigation Actions
- Chapter 4: Measurement, Reporting and Verification System
- Chapter 5: Needs for Finance, Technology, Capacity Building and Support Received
- Annex 1: Energy Sector Report for the 2013 National GHG Inventory
- Annex 2. Industrial Processes Sector Report for the 2013 National GHG Inventory
- Annex 3. Waste Sector Report for the 2013 National GHG Inventory
- Annex 4. Agriculture Sector Report for the 2013 National GHG Inventory
- Annex 5. LULUCF Sector Report for the 2013 National GHG Inventor

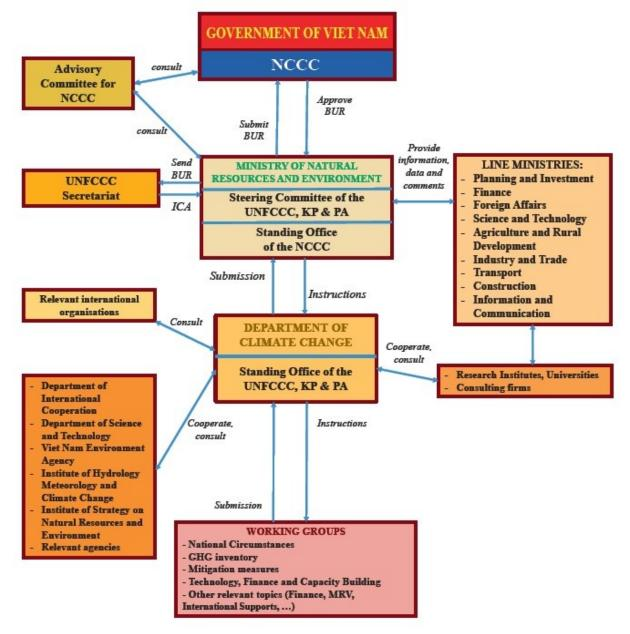
National context



- National conditions
- Social, economic and environmental overview
- Some policies relating to climate change
- Viet Nam 's contribution to mitigation of global GHG emissions
- Submitted INDC to UNFCCC dated 30/9/2015
- GHGs emission reduction compared to BAU: 8% unconditionally

25% conditionally

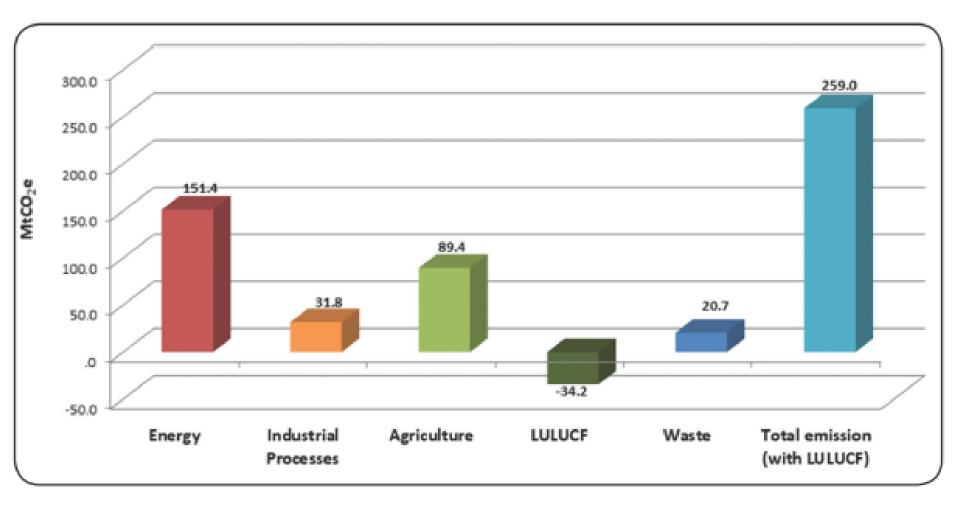
Institutional arrangement for BUR2 development



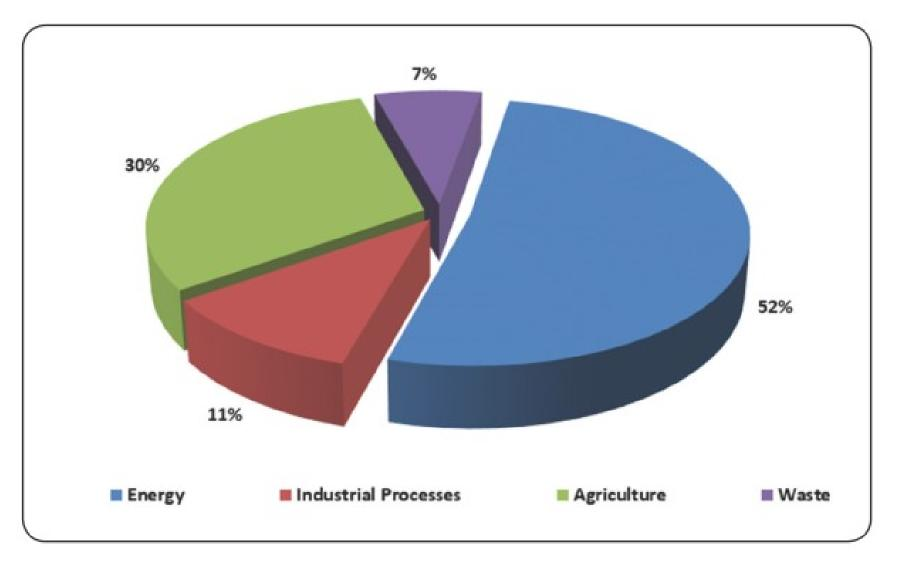
GHG inventory - Methodology and data sources

Sector	Method	Data sources			
		Activity data	EFs	Other parameters	
Energy	Tier 1	Viet Nam Energy Statistics 2013	- IPCC default values for EFs - Country-specific value for coal mining	- IPCC default values - Country-specific calorific values	
Industrial Processes	Tier 1	Statistical Yearbook of Viet Nam 2014	IPCC default values for EFs	IPCC default values	
Agriculture	Tier 1/Tier 2	- Statistical Yearbook of Viet Nam 2014 - Statistical Yearbook of Agriculture and Rural Development 2014	- IPCC default values for EFs - Country-specific value for rice cultivation and manure management	- IPCC default values - Country-specific for fraction of manure handled using ma- nure system	
LULUCF	Tier 1/Tier 2	 Statistical Yearbook of Viet Nam 2014 Statistical Yearbook of Agriculture and Rural Development 2014 Land matrix from 2002 to 2012, Department of Remote Sensing, MONRE 	IPCC default values for EFs	- IPCC default values - Results from studies	
Waste	Tier 1/Tier 2	- Statistical Yearbook of Viet Nam 2014 - State of Environment Reports of 40 provinces/ cities	IPCC default values for EFs	- IPCC default values - Results from studies	

GHG inventory - Total emission (2013)



GHG inventory - Shares of Emission by Sectors

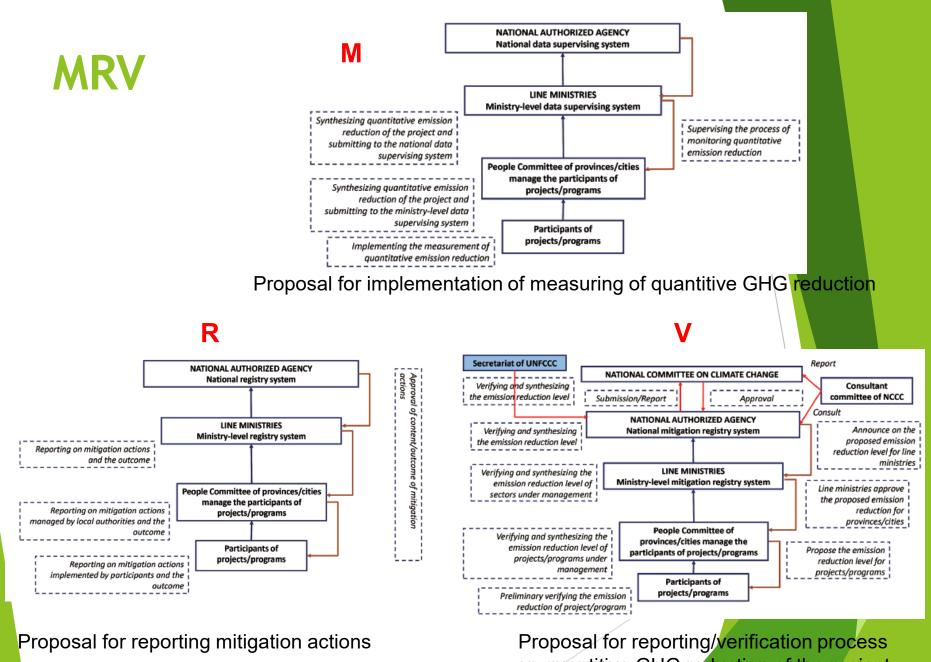


Mitigation actions and effects

General policies and strategies	 National Climate Change Strategy National Green Growth Strategy National Target Program for Responding to Climate Change and Green Growth for the period of 2016-2020 2030 Agenda for Sustainable Development
Cross-sectoral mitigation actions	 Low carbon transition in energy efficiency project Partnership for Market Readiness Project Support program for wind power development in Viet Nam Implementing GHG emission reduction initiatives in the chemical fertilizer industry in Viet Nam Capacity-Building and Support for Development of GHG Emission Reduction Action Plan for Cement Production in Viet Nam Low-Carbon Bus NAMA Waste to Resources NAMA NAMA on Biogas for on-site power generation for medium/large pig farms Climate and livelihoods transformation through low-emission beef production in Viet Nam
Mitigation actions by sectors	 Energy Construction and Industrial processes Transport Waste Agriculture Land Use, Land Use Change and Forestry

Market mechanisms (up to 31 March 2017)

CDM	255 registered CDM Projects			
	10 registered PoA			
	▶ 19,653,872 tCO ₂ e			
	17,793,032 CERs received			
JCM	Viet Nam-Japan Joint Committee has issued and			
	approved 5 methodologies			
	4 registered projects with the GHG mitigation			
	potential of about 14,469 tCO ₂ e by 2020			
VCS	15 projects developed and registered			
	Verified Carbon Units: 603,417 tCO ₂ e			
GS	18 projects have been implemented			
	1,321,174 tCO ₂ e GS certificates			



on quantitive GHG reduction of the project

Obstacles and barriers

Timely and sustainable funding Familiarity with reporting requirements Data collection and verification

Human resources and capacity Coordination among relevant institutions

Support for development of BUR2

Form of support	Activities	Time	Sources	Information on received support
Finance	Development of BUR2	2016 - 2018	GEF	Collecting and synthesizing information and activity data for GHG inventory, NAMA activities, national circumstance and etc., while developing BUR2
Capacity -building, technical suport	Technical support and 02 workshops	2016, 2017	Information Matters Project, GIZ BMUB	Providing technical guidelines for development of BUR2, technical support for reporting the mitigation actions and supports received
Capacity -building	02 technical workshops	2016, 2017	Australia, Singapore, GSP	- Enhancing capacity for implementation of ICA and development of BURs - Enhancing capacity on MRV issues

THANK YOU!

Department of Climate Change Ministry of Natural Resources and Environment of Viet Nam Tel: +84-4-3775.9384 Email: vnccoffice@fpt.vn Web: dcc.gov.vn