Development of Waste Statistics to Estimate Activity Data: Waste Sector in Thailand

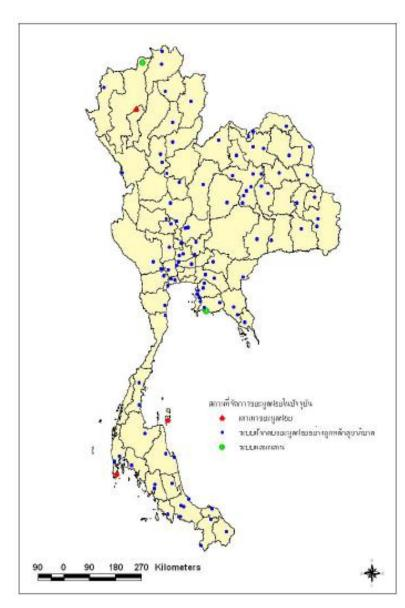
Chart Chiemchaisri

Department of Environmental Engineering
Faculty of Engineering
Kasetsart University, Thailand

General Statistics of MSW in Thailand (2008)

Total MSW generation	41,023	tpd
- Bangkok	8,780	tpd
- Municipalities & Pattaya	14,766	tpd
- Sub-district Administrative Organization	17,477	tpd
Waste recycling (22.7%)	9,329	tpd
Waste disposal		
- Sanitary landfill (35.5%)	10,832	tpd
- Open dumping (64.5%)	20,862	tpd

Existing Solid Waste Disposal Facilities

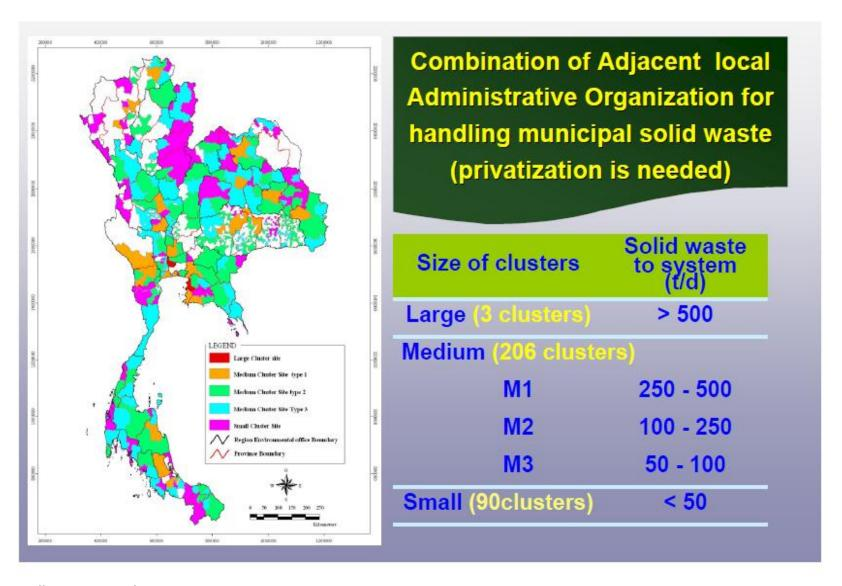


Incineration	□ Phuket municipality (250 tpd)□ Samui Island (75 tpd)□ Lampoon Province (10 tpd)
Sanitary Landfill	☐ In operation 96 sites☐ Under construction/renovation 10 sites
Integrated Waste Management System	 □ Wieng Fang Municipality (150 tpd) □ Rayong Municipality(80 tpd) □ Chonburi Provincial Administrative Organization (300-400 tpd)

Total number of site = 927

Source: Pollution Control Department/ Kasetsart University

Cluster Organization of Solid Waste Disposal Facilities



Source: Pollution Control Department

Thailand's waste statistics (1993-2008)

								Amount	of waste	•						
Description	1993	1994	1995	1996	1997	1998	1999	2000	2001	2002	2003	2004	2005	2006	2007	2008
1. BMA	7,050	7,000	7,192	8,098	8,949	8,497	8,990	9,130	9,317	9,617	9,340	9,356	8,291	8,403	8,532	8,780
2. Municipality and Pattaya	3,422	5,618	6,311	6,658	8,196	7,414	12,328	11,785	11,903	11,976	12,100	12,500	12,635	12,912	13,600	14,766
3. Sanitary district	4,138	4,184	4,655	4,895	4,819	4,777	-	-	-	-	-	-	-	-	-	-
4. Out of Municipality and sanitary district	16,030	16,206	16,334	16,378	15,138	16,558	16,561	17,170	17,423	17,632	17,800	18,100	18,295	18,697	18,200	17,477
Total Waste Generation (t/d)	30,640	33,008	34,492	36,029	37,102	37,246	37,879	38,085	38,643	39,225	39,240	39,956	39,221	40,012	40,332	41,023
Waste Recycle Amount (t/d)	822	1,370	2,740	3,836	4,110	4,384	4,932	5,479	6,027	7,123	7,671	8,493	8,630	8,740	8,904	9,329
% of generated waste	2.7	4.2	7.9	10.6	11.1	11.8	13.0	14.4	15.6	18.2	19.5	21.3	22.0	21.8	22.1	22.7
Amount of waste sent to OD and LF:																
Disposal by landfill (%)	21.5	22.9	24.4	25.8	27.2	28.6	30.0	31.4	32.8	35.0	35.0	37.0	38.4	37.0	35.4	35.5
Disposal by open dumpsite (%)	78.5	77.1	75.6	74.2	72.8	71.4	70.0	68.6	67.2	65.0	65.0	63.0	61.6	63.0	64.6	64.5
Waste amount sent to landfill (t/d)	8,445	8,861	9,079	9,896	11,103	10,571	11,036	10,985	11,160	11,301	10,921	11,013	10,255	10,303	10,396	10,832
Waste amount sent to open dump site (t/d)	21,373	22,777	22,673	22,298	21,890	22,291	21,912	21,621	21,456	20,801	20,648	20,450	20,336	20,969	21,031	20,862

Source: Pollution Control Department, Ministry of Natural Resources and Environment Regional Environmental Office 1-16, Ministry of Natural Resources and Environment

Solid waste disposal sites in Thailand (2000-2005)

	1 st NC (1994)			2000-2005																		
				Org.	Dis.	ร. ค.ศ. 2000 2001						2002 2003						2004			2005		
Method	No. of SWDS (Site)	Waste	%		method		Waste	%	No. of SWDS (Site)	Waste	%	No. of SWDS (Site)	Waste			Dis. Waste (t/d)	%	No. of SWDS (Site)	Waste	%	No. of SWDS (Site)	Waste	%
Trench dump	34	1147.2	25.4	ВМА	Landfill	1	9130.0	26.50	1	9317.0	26.00	1	9617.0	26.00	1	9340.0	24.80	1	9356.0	24.10	1	8291.0	21.5
Open dump	8	215.7	4.8	Muni.	Landfill	54 (99)	2826.4	8.20	69 (99)	3466.6	9.70	84 (99)	3981.6	10.80	93 (99)	4250.7	11.30	97 (99)	4567.5	11.80	99 (99)	4718.3	12.2
Landfill	22	1039	22.9		Open dump	686 (827)	5375.7	15.60	715 (827)	5562.8	15.60	746 (827)	5770.7	15.60	775 (827)	6244.6	16.60	808 (827)	6815.6	17.50	827 (827)	7258.6	18.8
Open Burning	70	1819.9	40.2	LAO	Open dump	NA	17170	49.70	NA	17423	48.70	NA	17632	47.60	NA	17800	47.30	NA	18100	46.60	NA	18295	47.5
Others Total	3 137	301 4522.8		Others Total		740 (927)	34,502	100	785 (927)	35,769	100	831 (927)	37,001	100	869 (927)	37,635	100	906 (927)	38,839	100	927 (927)	38,563	100

Methodology used for estimation of GHG emission (1996 IPCC Guidelines)

6A Solid waste disposal on land								
	Tier 1 : mass balance CH_4 Emission = $[(MSW_T^*MSW_F^*L_o)-R]^*(1-OX)$							
6A1 CH ₄ Emission	Tier 2: First order decay CH_4 Emission $Q_{T,x} = k^*R_x^*L_O$ $e^{-k(T-x)}$ $Q_T = \sum Q_{T,x}$ (for $x = initial$ year to T)							

Activity data required

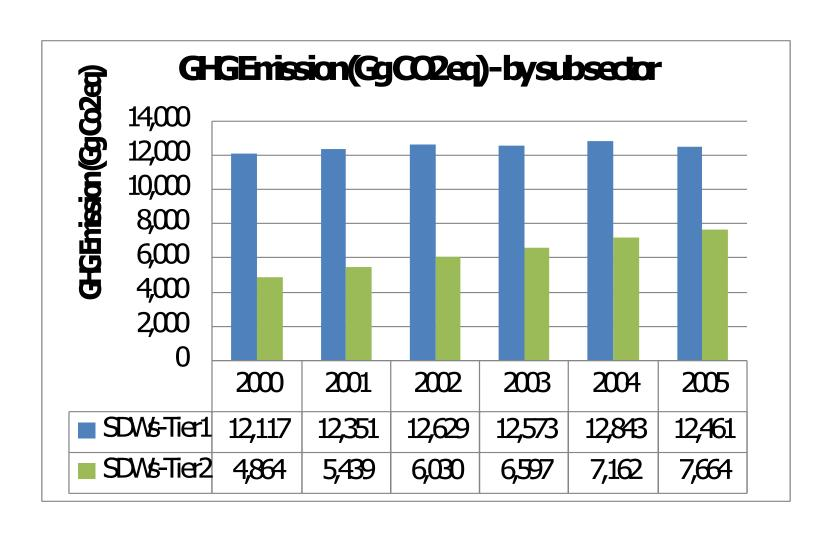
TIER 1;	MSW_T	=	Total MSW Generated
	MSW_{F}	=	Fraction of MSW disposed at SWDS
	L_{o}	=	Methane Generation Potential, depending on waste composition
		=	[MCF*DOC*DOC _F *F*16/12]
	MCF	=	Methane Correction Factor, depending on disposal method
TIER2;	R_x	=	The amount of waste disposed in year x
	X	=	The year of waste input
	L_{o}	=	Methane generation potential
	k	=	First order decay rate constant, depending on waste composition
	Т	=	Current (estimation) year

Activity data required for estimating GHG emission

	Tier 1	Tier 2					
-MSW quantity and characteristics	 - Amount of MSW generation/ recycled/sent for disposal - Waste composition for estimating methane generation potential (Lo) 	 - Amount of MSW generation/ recycled/sent for disposal - Waste composition for estimating methane generation potential (Lo)/first order decay rate constant (k) 					
-Disposal Management:	 Fraction of MSW disposed by each method (OD, sanitary LF, semi-aerobic LF) Basic information of disposal condition e.g. depth of wastes 	 Information of disposal site necessary Disposal method (OD, sanitary LF, semi-aerobic LF Depth of buried wastes Opening/closing year of SWDS 					
	Top-down approach	Bottom-up approach					

For higher tier approach, regular monitoring of waste quantity and their characteristics are required. Information should be available for all SWDS

Estimation of GHG emission from solid waste disposal: Tier I & Tier 2



Waste statistics in Thailand : Limitation/Counter measures

Activity data	Limitation	Counter measure
Waste quantity	 Annual statistics available only for large cities/ municipalities. For small LA, they were estimated based on waste generation rate 	 Regular survey and compilation by responsible central governmental agency
Waste composition	Not monitored on regular basis	 Set as regulation for LAs to determine waste composition using standardized protocol
Solid waste disposal site	Only available for registered SWDS of cities/ municipalities. No information for small SWDS	 Set as regulation for all LAs to report site information using common database system. Compilation by responsible central governmental agency

Thank you for your kind attention